

Team Editing

Connecting Only with Your Scopist for Practice



Prepared by Bettye A. Keyes, CCR, CSR, CVR-M, RVR



Contents

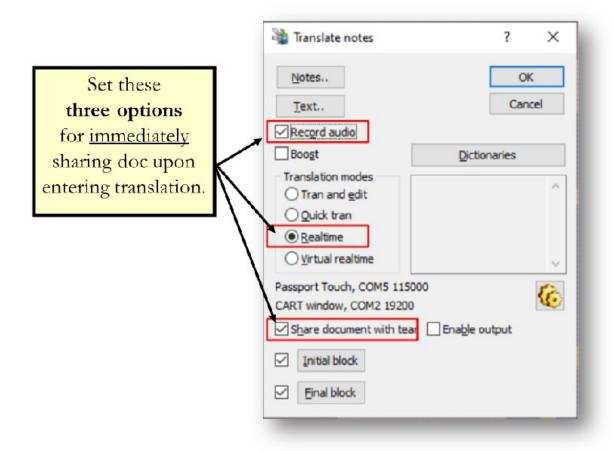
Reporter's Setup for Team Editing
Entering Access Credentials 3
How a Scopist Joins Your Session



Reporter's Setup for Team Editing

Option #1: Before Beginning Translation:

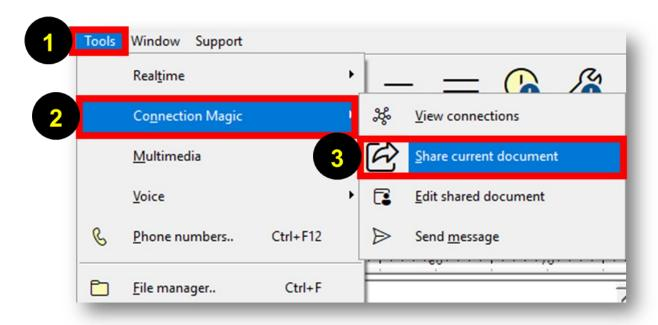
- Click **Translate** button (or press **Alt+T**).
- Check **Realtime**.
- Check **Record audio** for your scopist to receive audio.
- Choose **Share document with team**.
- Name file and click OK.





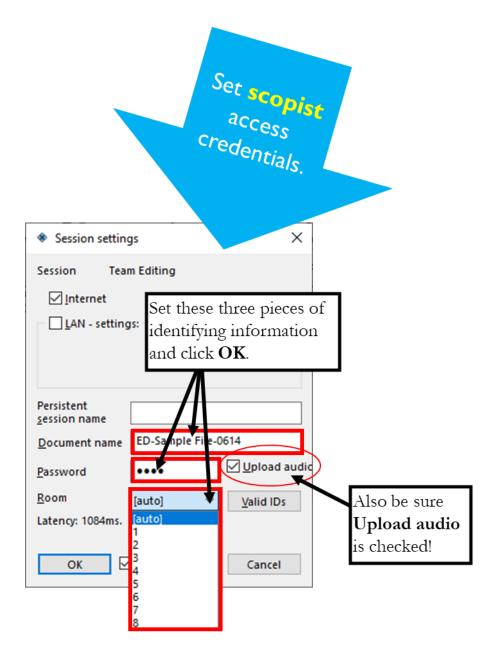
Option #2: After Translation Has Already Begun:

• Go to Tools > Connection Magic > Share current document.





Entering Access Credentials



Share with your scopist this information.



How a Scopist Joins Your Session

Instruct your scopist to do the following:

- Go to Tools > Connection Magic > Edit shared document.
- Enter specified room, document name, and password.
- Use **Play** button to hear audio while editing.

